

# More Precision

confocal DT // Confocal chromatic measuring system

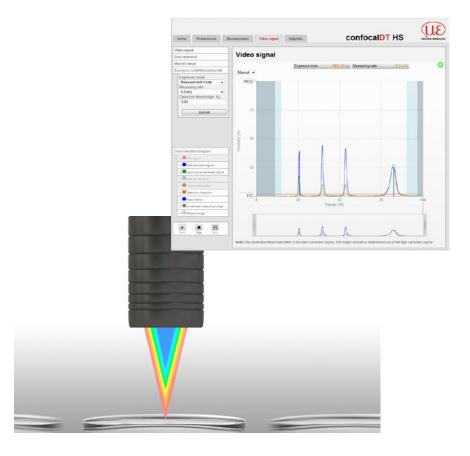




The confocalDT 2471 HS controllers are used for fast distance and thickness measurements of highly reflecting and specular surfaces. The controllers are equipped with enhanced optical components enabling measuring rates up to 70 kHz on reflecting surfaces without having to use an external light source. The confocalDT HS controllers are one of the fastest confocal measuring systems in the world. The active exposure regulation feature in the CCD line enables accurate, fast surface compensation on changing surfaces during dynamic measurement processes.

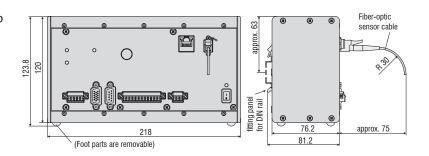
The controller can be operated with any IFS sensor and is available as a standard version for distance and thickness measurements or as a multi-peak version for multi-layer measurements.

Due to a user-friendly web interface, no additional software is necessary to configure the controller and the sensors. Data output is via Ethernet, EtherCAT, RS422 or analog output.



Model		IFC2471LED	IFC2471MP LED	
Resolution	Ethernet/EtherCAT	1 nm		
	RS422	18 bit		
	analog	16 bits (teachable)		
Measuring rate		continuously adjustable from 100 Hz to 70 kHz		
Linearity		typ. $< \pm 0.025$ % FSO (depends on sensor)		
Multi peak measurement		1 layer 5 layers		
Light source		internal white LED		
No. of characteristic curves		up to 20 calibration tables for different sensors per channel, menu selection		
Permissible ambient light 1)		30,000 lx		
Synchronization		yes		
Supply voltage		24 VDC ±15 %		
Power consumption		approx. 10 W		
Signal input		sync-in / trig-in; 3x encoder (A, B, index)		
Digital interface		Ethernet; EtherCAT; RS422; PROFINET 2); EtherNet/IP 2)		
Analog output		Current: 4 20 mA; voltage: 0 10 V / -10 +10 V (16 bit D/A converter)		
Switching output		Error1-Out, Error2-Out		
Digital output		sync-out sync-out		
	optical	pluggable optical fiber via E2000 socket, lenç	gth 2 m 50 m, min. bending radius 30 mm	
Connection	electrical	3-pin supply terminal strip; Encoder connection (15-pin, HD-sub socket, max. cable length 3 m); RS422 connection socket (9-pin, Sub-D, max. cable length 30 m); 3-pin output terminal strip (max. cable length 30 m); 12-pin I/O terminal strip (max. cable length 30 m); RJ45 socket for Ethernet /( EtherCAT (max. cable length 100 m)		
Installation		free-standing, DIN rail mounting		
Temperature range	Storage	-20 +70 °C		
	Operation	+5 +50 °C		
Shock (DIN EN 60068-2-27)		15 g / 6 ms in XYZ axis, 1000 shocks each		
Vibration (DIN EN 60068-2-6)		2 g / 20 $\dots$ 500 Hz in XYZ axis, 10 cycles each		
Protection class (DIN EN 60529)		IP40		
Material		Aluminum		
Weight		approx. 2.2 kg		
Compatibility		compatible with all confocalDT sensors		
No. of measurement channels		1		
			on (as well as dark alignment and reset to factory setting after 10 s); EDs for intensity, range, status, supply voltage	
Features		particularly light-intensive	and high measuring rate	
E00 E.II.OI- O. tt				

### Controller IFC2471 LED



FSO = Full Scale Output


<sup>1)</sup> Illuminant: light bulb

<sup>2)</sup> Optional connection via interface module (see accessories)

### System design

### The confocalDT system consists of:

- Sensor IFS240x
- Controller IFC24xx
- Fiber optic cable C24xx



### Customer-specific modifications

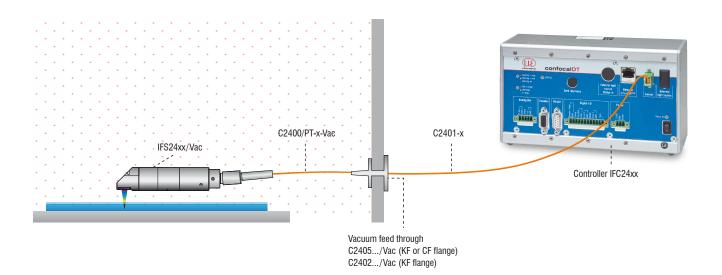
Application examples are often found where the standard versions of the sensors and the controllers are performing at their limits. To facilitate such special tasks, it is possible to customize the sensor design and to adjust the controller accordingly. Common requests for modifications include changes in design, mounting options, customized cable lengths and modified measuring ranges.





### Possible modifications

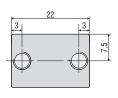
- Sensors with connector
- Cable length
- Vacuum suitability up to UHV
- Specific lengths
- Customer-specific mounting options
- Optical filter for ambient light compensation
- Housing material
- Measuring range / Offset distance

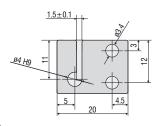


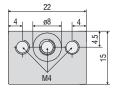
### confocalDT

### Accessories: mounting adapter

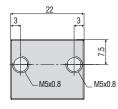
MA2402 for sensors 2402

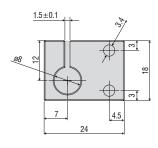


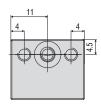




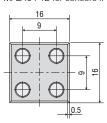
## Accessories: mounting adapter MA2403 for sensors 2403

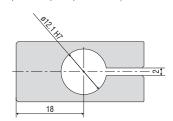


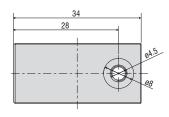




Accessories: mounting adapter MA2404-12 for sensors IFS2404-2 / IFS2404/90-2 / IFS2407-0,1



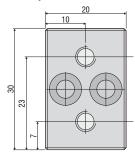


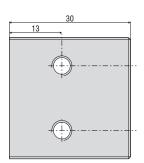


### Accessories: mounting adapter

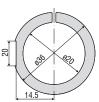
MA2400 for sensors IFS2405 / IFS2406 / IFS2407 (consisting of a mounting block and a mounting ring)

### Mounting block

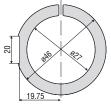




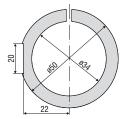




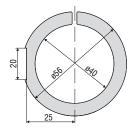
MA 2406-20 for sensors IFS2406-2,5 IFS2406/90-2,5



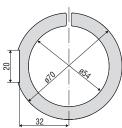
MA 2400-27 for sensors IFS2405-0,3 / -1 IFS2406-3 / -10



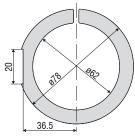
MA 2405-34 for sensors IFS2405-3



MA 2405-40 for sensors IFS 2405-6



MA 2405-54 for sensors IFS2405-10 / IFS2407-3



MA 2405-62 for sensors IFS2405-28 / -30

### Accessories

Software

IFD24xx-Tool Software demo tool included

Accessories light source

IFL2422/LE Lamp module for IFC2422 IFL24x1/LED Lamp module for IFC24x1

Cable extension for sensors

CE2402 cable with 2x E2000/APC connectors

CE2402-x Extension for optical fiber (3 m, 10 m, 13 m, 30 m, 50 m)

CE2402-x/PT Extension for optical fiber with protection tube for mechanical stress

(3 m, 10 m, customer-specific length up to 50 m)

Cable for IFS2404 sensors

C2404-x Optical fiber with FC/APC and E2000/APC connectors

Fiber core diameter 20  $\mu$ m (2 m)

Cables for IFS2405/IFS2406/2407-0,1 sensors

C2401 cable with FC/APC and E2000/APC connectors

C2401-x Optical fiber (3 m, 5 m, 10 m, customer-specific length up to 50 m)

C2401/PT-x Optical fiber with protection tube for mechanical stress

(3 m, 5 m, 10 m, customer-specific length up to 50 m)

C2401-x (01) Optical fiber core diameter 26  $\mu$ m (3 m, 5 m, 15 m)

C2401-x(10) Drag-chain suitable optical fiber (3 m, 5 m, 10 m)

C2400 cable with 2x FC/APC connectors

C2400-x Optical fiber (3 m, 5 m, 10 m, customer-specific length up to 50 m)

C2400/PT-x Optical fiber with protection tube for mechanical stress

(3 m, 5 m, 10 m, customer-specific length up to 50 m)

C2400/PT-x-Vac Optical fiber with protection tube suitable for use in vacuum

(3 m, 5 m, 10 m, customer-specific length up to 50 m)

Cable for IFS2407/90-0,3 sensors

C2407-x Optical fiber with DIN connector and E2000/APC (2 m, 5 m)

Vacuum feed through

C2402/Vac/KF16 Vacuum feed through with optical fiber, 1 channel, vacuum side FC/APC

non-vacuum side E2000/APC, clamping flange KF 16

C2405/Vac/1/KF16 Vacuum feed through on both sides FC/APC socket, 1 channel,

clamping flange type KF 16

C2405/Vac/1/CF16 Vacuum feed through on both sides FC/APC socket, 1 channel,

flange type CF 16

C2405/Vac/6/CF63 Vacuum feed through FC/APC socket, 6 channels,

flange type CF 63

Other accessories

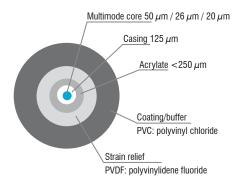
SC2471-x/USB/IND Connector cable IFC2461/71, 3 m, 10 m, 20 m SC2471-x/IF2008 Connector cable IFC2461/71-IF2008, 3 m, 10 m, 20 m

PS2020 Power supply 24V / 2.5A EC2471-3/OE Encoder cable, 3m

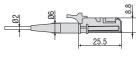
IF2030/PNET Interface module for PROFINET connection
IF2030/ENETIP Interface module for EtherNet/IP connection

### Optical fiber

Temperature range : -50 °C to 90 °C Bending radius: 30/40 mm

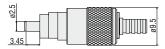


### E2000/APC standard connector

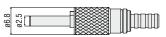




### FC/APC standard connector



### **DIN** connector



### Sensors and Systems from Micro-Epsilon



Sensors and systems for displacement, distance and position



Sensors and measurement devices for non-contact temperature measurement




Measuring and inspection systems for metal strips, plastics and rubber



Optical micrometers and fiber optics, measuring and test amplifiers



Color recognition sensors, LED analyzers and inline color spectrometers



3D measurement technology for dimensional testing and surface inspection