

More Precision

scanCONTROL // 2D/3D laser scanners (laser profile sensors)





- Ideal for precise 2D/3D measurements
- Resolution (x-axis) up to 1,280 points
- Profile frequency up to 2,000 Hz
- Also available with patented Blue Laser Technology

Compact design for precise measurement tasks

The design of the LLT 29xx series is focused on compact size and low weight. The controller is integrated in the housing, simplifying cabling arrangements and mechanical integration. Due to its compact design and the high profile resolution, the LLT29xx series is especially suitable for static, dynamic and robotic applications.

Interfaces for universal integration

The multi-function port can be used for power supply, as data output, for switching parameters, as trigger input or for synchronizing several scanCONTROL sensors. During synchronous operation, an integrated mode can be used to operate the sensors alternately compensating for overlapping laser lines. One scanner is measuring whilst the other laser line is switched off. The scanners can be supplied via Ethernet if necessary. If Industrial Ethernet is used as data output, only one cable will remain that connects the sensor to the periphery.

For all SMART sensors, the measurement data output can be carried out in three different ways, e.g., via Ethernet UDP, Modbus TCP or serial. Micro-Epsilon converters enable data transmission via analog signals, digital switching signals, PROFINET, Ethernet/IP or EtherCAT.

Small measuring range with high resolution

With a laser line of just 10 mm, the LLT29xx-10/BL models recognize the finest of details and structures. The high profile resolution combined with the blue laser line allow for maximum precision destined for versatile applications, e.g., in the electronics production.

Available with patented Blue Laser Technology

The Blue Laser technology uses a laser diode with a shorter wavelength of 405 nm. The outstanding characteristics of this wavelength range enable measurements on red-hot glowing metals, (semi-)transparent and organic objects.

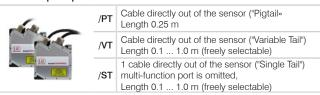
Article designation

| Deptions - see below | | Deptions -

Laser options*



Cable output options*

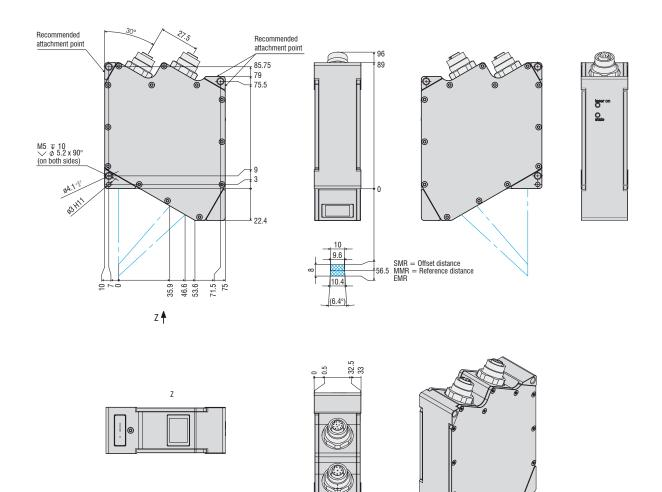


*Options can be combined

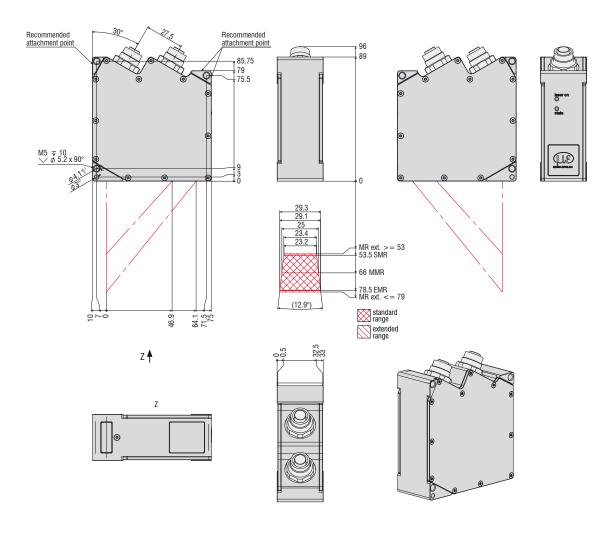
	Model		LLT	29xx-10/BL	29xx-25	29xx-50	29xx-100
z-axis (height)			Start of measuring range	52.5 mm	53.5 mm	70 mm	190 mm
	0		Mid of measuring range	56.5 mm	66 mm	95 mm	240 mm
	Standard measuring range		End of measuring range	60.5 mm	78.5 mm	120 mm	290 mm
			Height of measuring range	8 mm	25 mm	50 mm	100 mm
	Extended measuring range		Start of measuring range	-	53 mm	65 mm	125 mm
			End of measuring range	-	79 mm	125 mm	390 mm
	Linearity 1)		(2 sigma)	±0.17 % FSO	±0.10 % FSO	±0.10 % FSO	±0.10 % FSO
	Reference resolution 2) 3)			1 μm	2 μm	4 μm	12 μm
x-axis (width)	Standard measuring range		Start of measuring range	9.4 mm	23.4 mm	42 mm	83.1 mm
			Mid of measuring range	10 mm	25 mm	50 mm	100 mm
			End of measuring range	10.7 mm	29.1 mm	58 mm	120.8 mm
			Start of measuring range	-	23.2 mm	40 mm	58.5 mm
	Extended measuring range						
			End of measuring range	-	29.3 mm	60 mm	143.5 mm
	Resolution (x-axis)		1,280 points/profile				
	Profile frequency		Standard	up to 300 Hz			
			HIGHSPEED	up to 2,000 Hz			
		Ethernet GigE Vis		Output of measurement values Sensor control Profile data transmission			
	Interfaces	Multi-function port	Digital inputs	Mode switching Encoder (counter) Trigger			
			RS422 (half-duplex) 4)	Output of measurement values Sensor control Trigger			
	Σ			Synchronization			
	Output of measurement values			Ethernet (UDP / Modbus TCP); RS422 (ASCII / Modbus RTU) analog ⁵⁾ ; switch signal ⁵⁾ PROFINET ⁶⁾ ; EtherCAT ⁶⁾ ; EtherNet/IP ⁶⁾			
	Display (LED)			1x laser ON/OFF, 1x power/error/status			
	Light source Standard		Semiconductor laser 405 nm (blue) Semiconductor laser 658 nm (red)				
			optional	-	- Semiconductor laser 405 nm (blue)		
	Aperture angle of laser line			10°	20°	25°	25°
	Laser power Standard optional			≤ 8 mW (las	er class 2M)		
			- ≤ 20 mW (laser class 3B)				
	Laser switch-off optional			Hardware safety switch-off			
	Permissible ambient light (fluorescent light) 2)			10,000 lx			
	Protection class (sensor)			IP65			
	EMC requirements			according to: EN 61326-1: 2006-10 DIN EN 55011: 2007-11 (group 1, B class) EN 61000-6-2: 2006-03			
	/ibration			2 g / 20 500 Hz			
	Shock			15 g / 6 ms			
	Operating temperature			0 +45 °C			
	Storage temperature			-20 +70 °C			
	Dimensions			96 x 118.5 x 33 mm 96 x 85 x 33 mm			
	Sensor weight (without cable)			440 g			
	Supply	,		11 30 VDC, nominal value 24 V, 500 mA, IEEE 802.3af class 2, Power over Ethernet			
	Measuring range (stan	ndard)		,			

¹⁾ Measuring range (standard)
2) Measurement object: Micro-Epsilon standard object (metallic, diffusely reflecting material)
3) According to a one-time averaging across the measuring field (640 points)
4) RS422 interface, programmable either as serial interface or as input for triggering/synchronization
5) Only with Output Unit
6) Only with scanCONTROL Gateway
FSO = Full Scale Output

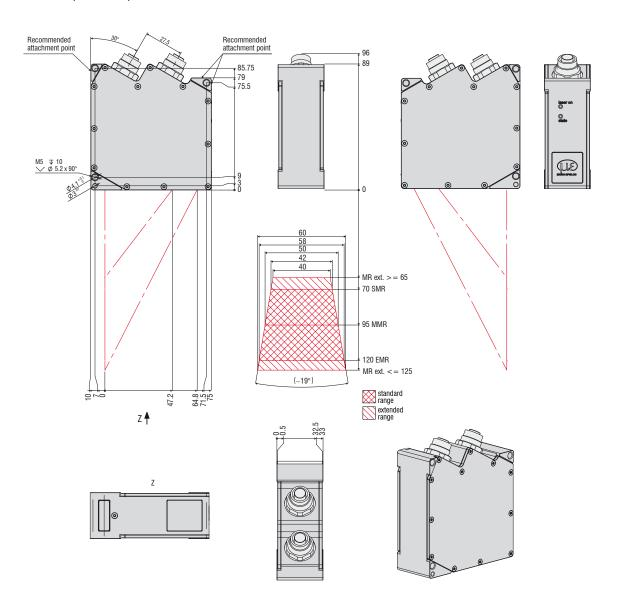
LLT29x0-10/BL



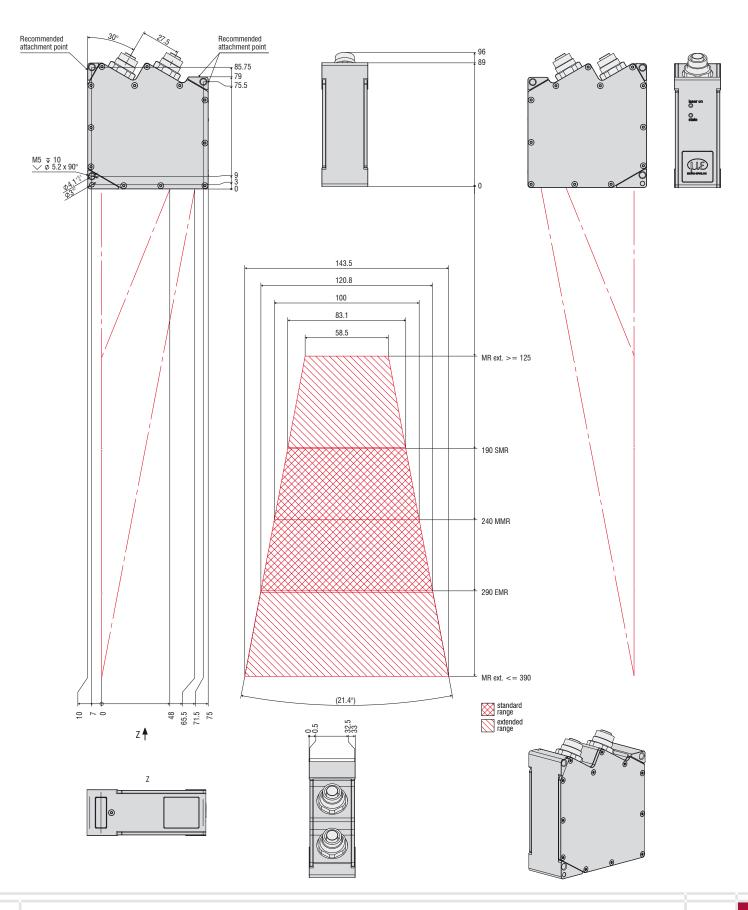
LLT25x0/LLT26x0/29x0-25



LLT25x0/LLT26x0/29x0-50



LLT25x0/LLT26x0/29x0-100



Sensors and Systems from Micro-Epsilon



Sensors and systems for displacement, distance and position



Sensors and measurement devices for non-contact temperature measurement




Measuring and inspection systems for metal strips, plastics and rubber



Optical micrometers and fiber optics, measuring and test amplifiers



Color recognition sensors, LED analyzers and inline color spectrometers



3D measurement technology for dimensional testing and surface inspection